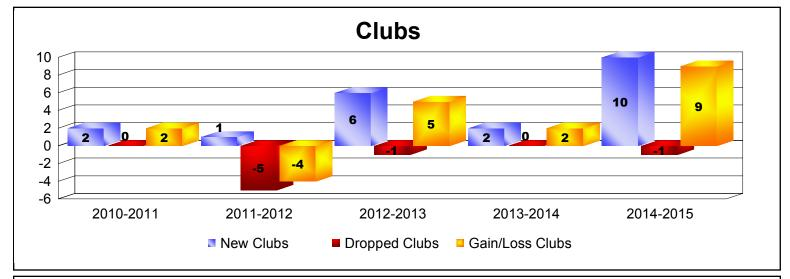
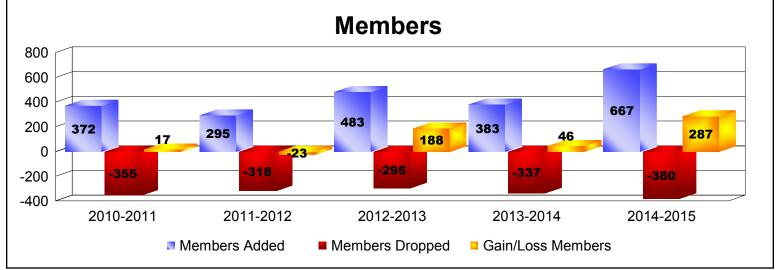
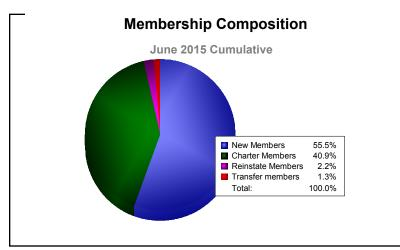
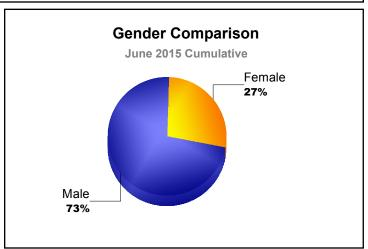
District 308 B1 As of June 2015 Cumulative

Year	New Clubs	Dropped Clubs	Gain/ Loss Clubs	New Members	Charter Members	Reinstate Members	Transfer Members	Total Member Added	Total Members Dropped	Gain/ Loss Members
2010-2011	2	0	2	280	54	32	6	372	-355	17
2011-2012	1	-5	-4	253	30	8	4	295	-318	-23
2012-2013	6	-1	5	280	171	29	3	483	-295	188
2013-2014	2	0	2	307	57	16	3	383	-337	46
2014-2015	10	-1	9	370	273	15	9	667	-380	287
Average	4	-1	3	298	117	20	5	440	-337	103









MBR0065 Page 1 of 1 7/23/2015 9:09:32AM